



Elemental Scientific

Ultrapure Water

Automated Analysis of Semiconductor Grade UPW with prep*FAST* S and NexION[®] 5000 ICPMS

Author: Kevin Wiederin

Introduction

Advances in semiconductor technology and decreasing tolerances in microchip design require simultaneous improvements in both chemical purity and fabrication. As manufacturers move to <10 nm geometry, while seeking improved yield, the chemicals and process reagents must maintain minimal trace metal contamination. The demand for lower detection limits in reagents requires new approaches to sample handling and trace elemental analysis - within the fab and throughout the supply chain.

Ultrapure water (UPW) is widely utilized in the semiconductor as a cleaning agent. The reduction of potential contamination of silicon wafers during the cleaning process is crucial as trace metal, particulate and organic contaminants can alter the functionality of the semiconductors. At the ppt level, environmental contaminants are difficult to control and can easily contaminate an UPW sample if not properly handled.

The prepFAST S ultraclean sample preparation and introduction system minimizes contamination from the environment and sample handling, enabling semiconductor manufacturers and laboratories to easily analyze these critical samples. The prepFAST S features inline, automated calibration and dilution technology that automates sample and standard preparation. Samples are analyzed directly from their original containers in an exhausted and fully enclosed environment, eliminating manual sampling errors and operator variability, and providing sub-ppt detection limits for critical semiconductor elements.



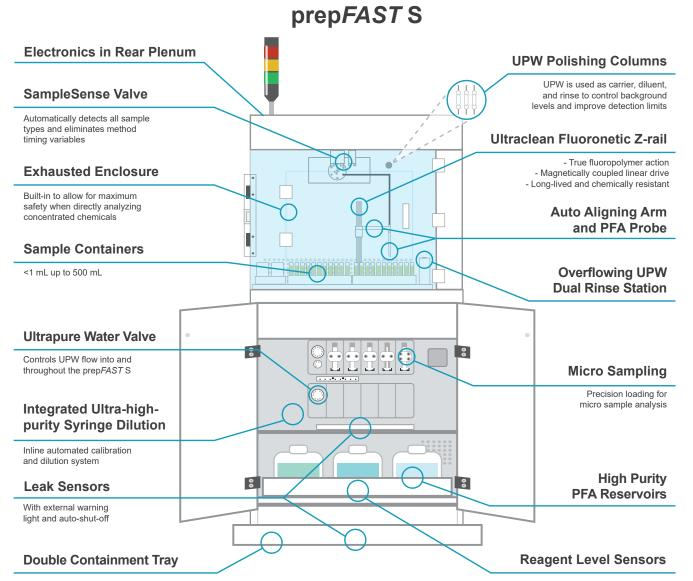


prepFAST S

The prepFAST S utilizes a robust PFA probe, CTFE AutoAlign Arm, and sealed PTFE vertical probe drive assembly combined with high-purity, chemically conditioned fluoropolymer flow paths to minimize contamination and maximize chemical resistance. When combined with an exhausted, enclosed sample environment, these features allow automated dilution, acidification, and spiking of concentrated semiconductor chemicals resulting in high-quality calibrations and accurate, precise determination of background equivalent concentrations and detection limits.


Calibrations are generated by automatically spiking from an enclosed multi-element stock standard using either automated inline method of standard addition (MSA) or external calibration for over 50 elements that are typically controlled in semiconductor manufacturing processes. When combined with the interference reduction modes and multi-quadrupole functionality of the NexION 5000 ICPMS, the result is low to sub-ppt calibrations.

For sample analysis, the prepFAST S allows automatic dilution by volume or weight for direct analysis of concentrated chemicals from their original sample vessels. This feature eliminates sample contamination caused by manual dilution into a secondary container and significantly reduces operator exposure to concentrated and hazardous chemicals.



Fluorospray Sample Introduction

The Fluorospray sample introduction kit for the NexION 5000 is a new, HF-resistant technology offering enhanced precision and sensitivity for the analysis of semiconductor-grade ultrapure chemicals. Designed for demanding, multichemical



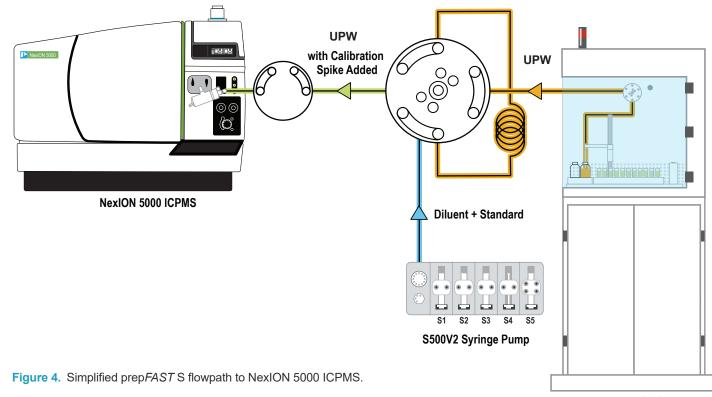


Figure 2. prepFAST S features diagram.

analysis, the Fluorospray chamber combined with an o-ring free Fluorobore platinum injector provides complete highperformance sample introduction for the semiconductor laboratory.

or option gas

prepFAST S

Experimental: Reagents and Samples

Commercially available UPW was used as sample for all analyses. A 500 ppt, 1% HNO_3 mixed-element standard was prepared from a 100 ppb standard; Si, P, and S were spiked at 500 ppb. All samples and standards were automatically spiked in-line to a final concentration of 0.5% HNO_3 from an onboard reagent supply vessel (containing 70% HNO_3), to match the sample to the calibration standard and stabilize the spiked elements.

The prep*FAST* S utilized syringe-driven flow of ultrapure water, semiconductor grade HNO_3 and standard solution to automate sample and MSA standard preparation. All MSA standards were prepared automatically from the stock solutions by the prep*FAST* S. UPW was used as the carrier solution and samples were introduced at 200 µL/min.

Experimental: Instrumentation

The NexION 5000 multi-quadrupole ICPMS was used with the Fluorospray sample introduction kit and a microflow PFA-ICN concentric integrated capillary nebulizer. The NexION 5000 automatically switches between cool, warm, and hot plasma conditions to optimize the analysis of all analytes. Cool plasma works in tandem with the multi-quadrupole technology of the NexION 5000 to reduce polyatomic ion interferences while simultaneously reducing background from the ICPMS interface for elements that can be thermally ionized. Hot plasma ensures ionization of refractory and high ionization-potential elements and maintains high matrix tolerance, allowing for analysis of nearly the entire periodic table. Combining multiple plasma conditions, QQQQ filtering, and DRC technology allows for excellent detection limits and accurate determination of trace metals in semiconductor chemicals. Instrumental parameters and sample introduction hardware are listed in Table 1. NexION method parameters are shown in Table 2. DRC gas flow rates and RPq values were determined experimentally.

Table 1. Operating Parameters for UPW Analysis.

Parameter	Cool Plasma (DRC)	Warm Plasma Shift (DRC)	Warm Plasma Cluster (DRC)	Hot Plasma (STD)			
ICP RF Power (W)	600	1000	900	1600			
Nebulizer Gas Flow (L/min)	0.9	0.9	0.85	1			
Reaction Gas	100% NH ₃	100% O ₂	100% NH ₃	-			
AMS Gas Flow (L/min)		0.1					
Auxiliary Gas Flow (L/min)	1.2						
Plasma Gas Flow (L/min)	16						
Sample Flow Rate (mL/min)	0.2						
Nebulizer	Fluoroneb PFA-ICN						
Spray Chamber	Fluorospray PFA						
Torch	SilQ Ultra High Purity Quartz						
Injector	Fluorobore Straight-bore 2.5 mm Platinum						
ICPMS Cones	Platinum-tipped Sampler and Skimmer with Nickel Hyperskimmer						
Hyperskimmer Voltage	-30 -50 5						
OmniRing Voltage	-220	-210	-160	-165			
Inner Target Lens Voltage	6						
Outer Target Lens Voltage	0 -17			17			

Element	Q1	Q3	Power	Reaction	Reaction	QID Fixed	RPq	Axial Fie
	Mass	Mass	(W)	Gas	Gas Flow	Voltage		Voltage
Li	7	7	600	NH_3	0.1	-18	0.45	125
В	11	11	1600	-	0	-16.5	0.25	0
Na	23	23	600	NH ₃	1.2	-18	0.45	125
Mg	24	24	600	NH ₃	1.2	-18	0.45	125
Al	27	27	600	NH ₃	1.2	-18	0.45	125
Si	28	44	1000	0 ₂	3	-16	0.1	150
Р	31	47	1000	0 ₂	3	-16	0.1	150
S	32	48	1000	0 ₂	3	-16	0.1	150
K	39	39	600	NH_3	1.2	-18	0.8	125
Са	40	40	600	NH_3	1.2	-18	0.8	125
Sc	45	61	1000	0 ₂	1	-16	0.45	150
Ti	48	64	1000	0 ₂	1	-16	0.1	150
V	51	67	1000	0 ₂	1	-16	0.1	150
Cr	52	52	600	NH ₃	1.2	-18	0.8	125
Mn	55	55	600	NH ₃	1.2	-18	0.8	125
Fe	56	56	600	NH ₃	1.2	-18	0.8	125
Ni	58	58	600	NH ₃	1.2	-18	0.8	125
Со	59	59	600	NH ₃	1	-18	0.3	125
Cu	63	63	600	NH ₃	1.2	-18	0.45	125
Zn	64	64	600	NH ₃	1.2	-18	0.45	125
Ga	71	71	1600	-	0	-16.5	0.25	0
As	75	91	1000	0 ₂	1	-16	0.1	150
Sr	88	88	1600	-	0	-16.5	0.25	0
Y	89	89	1600	-	0	-16.5	0.25	0
Zr	90	90	1600	-	0	-16.5	0.25	0
Мо	98	98	1600	-	0	-16.5	0.25	0
Ag	107	107	1600	-	0	-16.5	0.25	0
Cd	111	111	1600	-	0	-16.5	0.25	0
In	115	115	1600	-	0	-16.5	0.25	0
Sn	120	120	1600	-	0	-16.5	0.25	0
Sb	123	123	1600	-	0	-16.5	0.25	0
Ва	138	138	1600	-	0	-16.5	0.25	0
Та	181	181	1600	-	0	-16.5	0.25	0
W	184	184	1600	-	0	-16.5	0.25	0
lr	193	193	1600	-	0	-16.5	0.25	0
Au	197	197	1600	-	0	-16.5	0.25	0
TI	205	205	1600	-	0	-16.5	0.25	0
Pb	208	208	1600	_	0	-16.5	0.25	0
Bi	209	209	1600	_	0	-16.5	0.25	0
U	238	238	1600	-	0	-16.5	0.25	0

UPW

Calibrations were automatically performed at 0, 0.5, 1, 2, 5 and 10 ppt (B 10x higher)

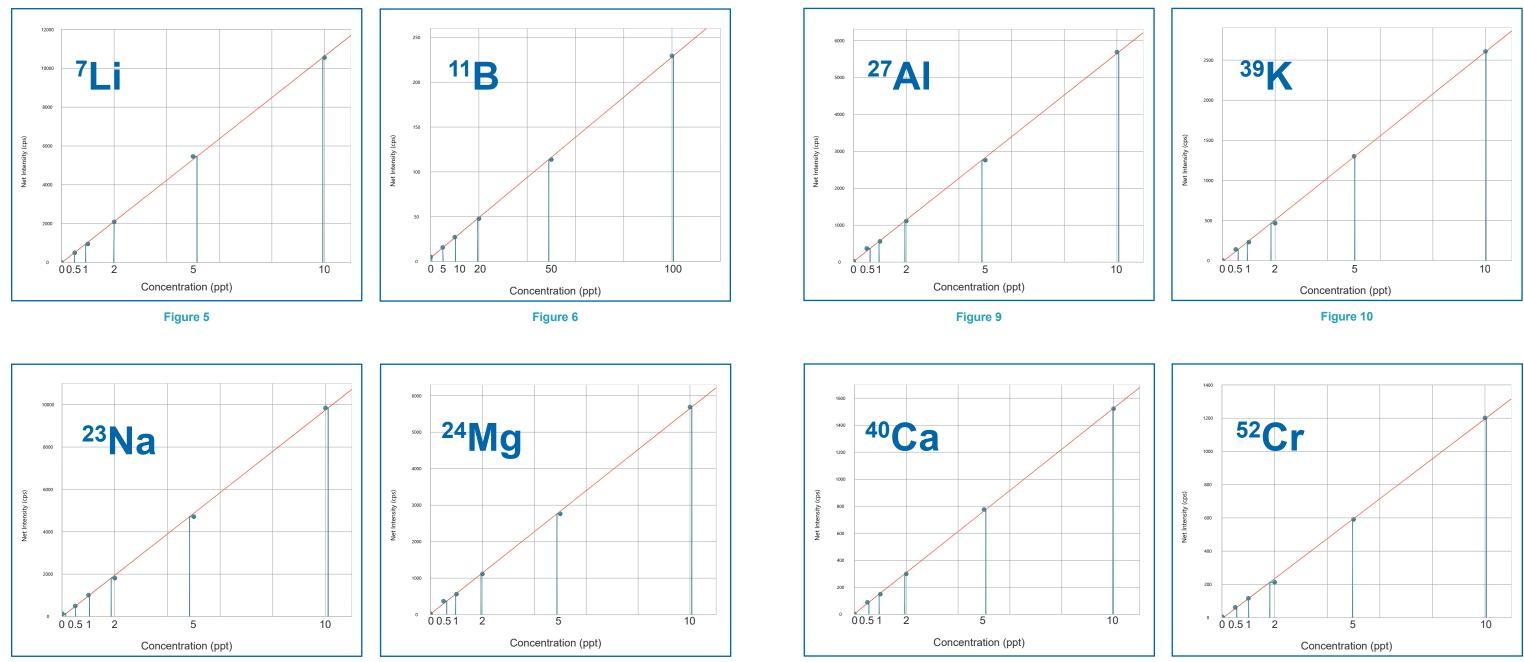






Figure 11

Figure 12

UPW

Calibrations were automatically performed at 0, 0.5, 1, 2, 5 and 10 ppt

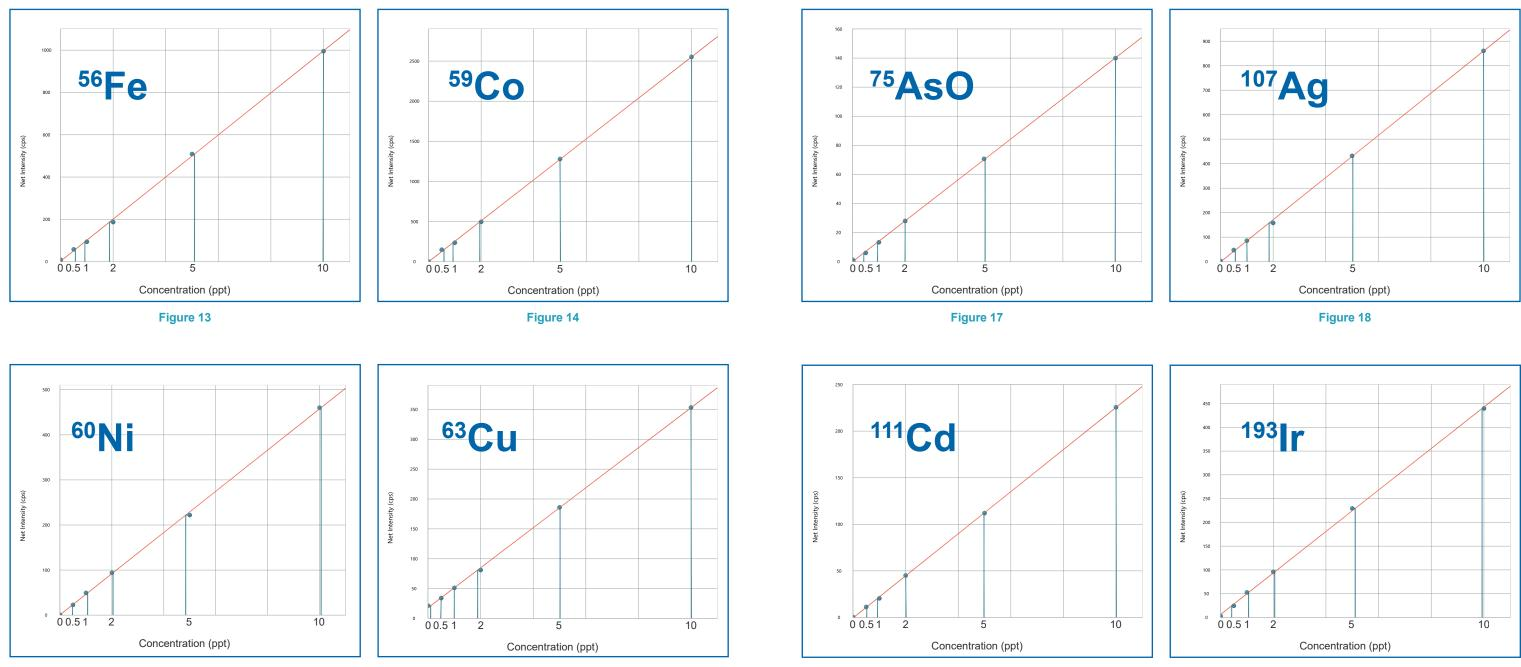






Figure 19

Figure 20

Results and Discussion

Table 3 shows background equivalent concentrations (BEC), limits of detection (LOD), and correlation coefficient (R) for all elements measured in UPW. Blank subtraction was not used for the determination of BECs or LODs in this study.

Calibrations were automatically prepared at 0, 0.5, 1, 2, 5 and 10 ppt automatically with the prep*FAST* S (Si, P and S were spiked at 0, 0.5, 1, 2, 5 and 10 ppb). Figures 5-20 show calibration curves for a selection of elements with MSA in UPW.

Combining the prep*FAST* S with the advantages of multiple plasma modes, QQQQ filtering, and DRC technology allows major contamination-prone elements to be analyzed in the low-ppt range. These advantages make it possible to achieve single-digit-ppt BEC and LOD levels for historically difficult elements such as Na, Mg and Ca, in UPW. By utilizing the enclosed and vented sampling area in the prep*FAST* S, these results were achieved in a non-clean room environment. The correlation coefficients demonstrate the accuracy of the prep*FAST* S automatic dilution and spike addition, which enables calibrations in complicated matrices with excellent results.

Table 3. BECs, Calibration Linearity, and LODs in Ul		Table 3.	BECs,	Calibration	Linearity,	and LODs in U	P
--	--	----------	-------	-------------	------------	---------------	---

Element	BEC (ppt)	LOD (ppt)	Linearity (R)	Element	BEC (ppt)	LOD (ppt)	Linearity (R)
Li	0.003	0.005	0.999	Ga	0.01	0.01	0.999
В	0.2	0.05	0.999	As	0.02	0.1	0.999
Na	0.04	0.01	0.999	Sr	0.02	0.03	0.999
Mg	0.01	0.01	0.999	Y	0.06	0.2	0.999
AI	0.02	0.05	0.999	Zr	0.05	0.2	0.999
Si	2.4 (ppb)	0.2 (ppb)	0.999	Мо	0.4	0.2	0.999
Р	0.4 (ppb)	0.06 (ppb)	0.999	Ag	0.03	0.03	0.999
S	4.8 (ppb)	0.4 (ppb)	0.999	Cd	0.01	0.02	0.998
К	0.01	0.02	0.999	In	0.01	0.2	0.999
Ca	0.02	0.02	0.999	Sn	0.7	0.2	0.999
Sc	0.01	0.03	0.999	Sb	0.03	0.07	0.999
Ti	0.02	0.05	0.999	Ва	0.01	0.1	0.999
V	0.01	0.03	0.999	Та	0.01	0.03	0.999
Cr	0.02	0.03	0.999	W	0.1	0.2	0.999
Mn	0.02	0.01	0.999	lr	0.02	0.07	0.999
Fe	0.05	0.04	0.999	Au	0.1	0.2	0.999
Ni	0.01	0.02	0.999	TI	0.01	0.06	0.999
Со	0.008	0.005	0.999	Pb	0.05	0.08	0.999
Cu	0.3	0.1	0.999	Bi	0.6	0.5	0.999
Zn	0.2	0.1	0.999	U	0.01	0.03	0.999

PW.

Conclusions

Fully automated analysis of Ultrapure Water samples was performed using the prep*FAST* S and NexION 5000 Triple Quad ICPMS. The automated dilution and MSA calibration capabilities of the prep*FAST* S achieved linear calibration curves for all elements analyzed. The triple quadrupole ICPMS allowed for elimination of key polyatomic interferences, and detection limits for 40 elements were low ppt, while Si, P and S were low ppb.

Summary

prepFAST S fully automates sample analysis in an ultraclean enclosed system:

- Offers ultrapure semiconductor-grade chemical preparation, dilution, and analysis with detection limits in ppt/ppq range with ICPMS
 - Allows for direct analysis of concentrated chemicals without pre-dilution
- Automatically performs calibration using MSA or external calibration
- Includes a magnetically coupled PTFE/CTFE drive as part of the most chemically resistant autosampler on the market
- Utilizes SampleSense valve to detect all samples viscous, non-viscous, solvents – without timing or method adjustment

